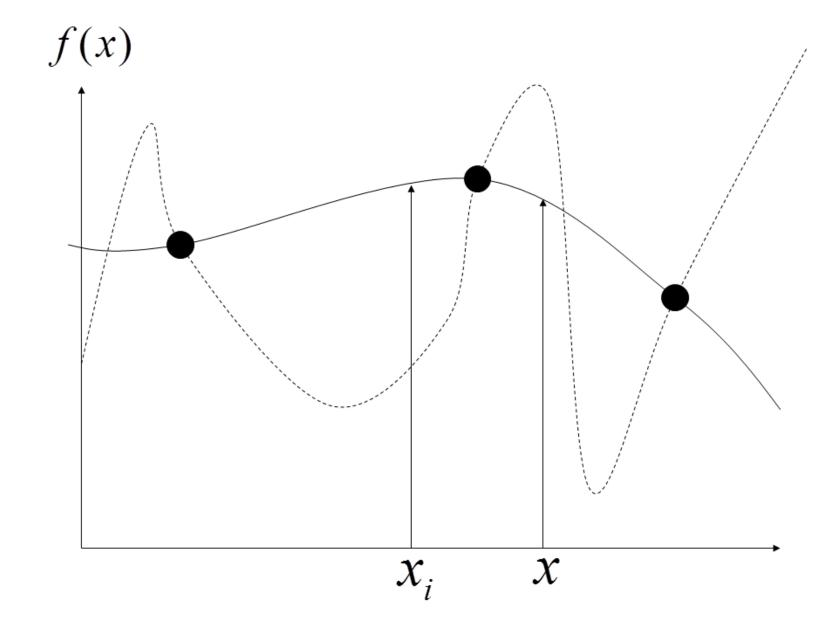
Kernels

Volker Tresp Summer 2019

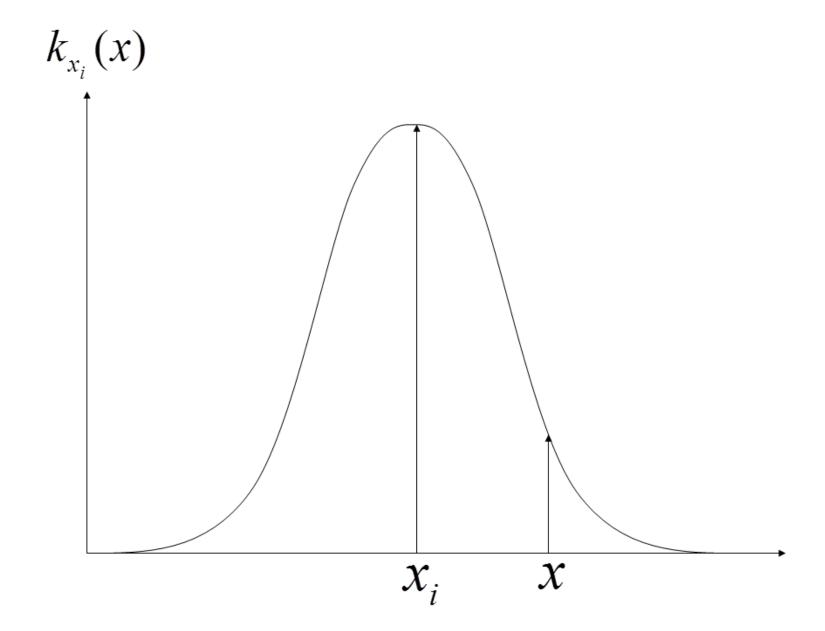
Smoothness Assumption

- In the lecture on basis functions, the assumption was that f(x) can be approximated by a weighted sum of basis functions
- Alternatively, it might make sense to have a preference for smooth functions: functional values close in input space should have similar functional values
- In the next figure it might make sense that the functional values at x_i and x are similar (smoothness assumption)
- Thus, one might prefer the smooth (continuous) function in favor of the dashed function



Introduction Kernels

- One can implement smoothness assumptions over kernel functions
- A kernel function $k(\mathbf{x}_i, \mathbf{x}) = k_{\mathbf{x}_i}(\mathbf{x})$ determines, how neighboring functional values are influenced when $f(\mathbf{x}_i)$ is given
- Example: Gaussian kernel



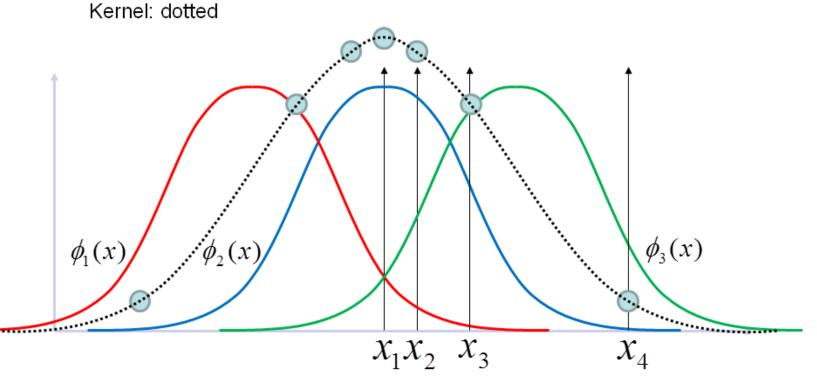
Kernels and Basis Functions

• It turns out that there is a close relationship between kernels and basis functions:

$$k(\mathbf{x}_i, \mathbf{x}) = k_{\mathbf{x}_i}(\mathbf{x}) = \sum_{j=1}^{M_{\phi}} \phi_j(\mathbf{x}_i) \phi_j(\mathbf{x})$$

- It follows the symmetry: $k(\mathbf{x}_i, \mathbf{x}_j) = k_{\mathbf{X}_i}(\mathbf{x}_j) = k(\mathbf{x}_j, \mathbf{x}_i) = k_{\mathbf{X}_j}(\mathbf{x}_i)$
- ullet Thus: given the M_ϕ basis functions, this equation gives you the corresponding kernel
- (Note the kernel is a function of weighted basis functions. The weight $\phi_j(\mathbf{x}_i)$ are the amplitudes of the basis functions at \mathbf{x}_i)
- As we see later: For positive definite kernels, we can also go the other way: given the kernels I can give you a corresponding set of basis functions (not unique)

Gaussian basis functions (continuous)



$$\phi(x_1) = (0.25, 1.00, 0.25)^T
\phi(x_2) = (0.10, 0.90, 0.50)^T
\phi(x_3) = (0.02, 0.60, 0.90)^T
\phi(x_4) = (0.00, 0.01, 0.30)^T$$

$$\phi(x_1) = (0.25, 1.00, 0.25)^T
\phi(x_2) = (0.10, 0.90, 0.50)^T
\phi(x_3) = (0.02, 0.60, 0.90)^T
\phi(x_4) = (0.00, 0.01, 0.30)^T$$

$$k(x_1, x_1) = \phi^T(x_1) \phi(x_1) = 1.12
k(x_1, x_2) = \phi^T(x_1) \phi(x_2) = 1.05
k(x_1, x_3) = \phi^T(x_1) \phi(x_3) = 0.83
k(x_1, x_4) = \phi^T(x_1) \phi(x_4) = 0.08$$

Kernel Prediction

Regression

$$\widehat{y}(\mathbf{x}) = \sum_{i=1}^{N} v_i k(\mathbf{x}_i, \mathbf{x})$$

Classification

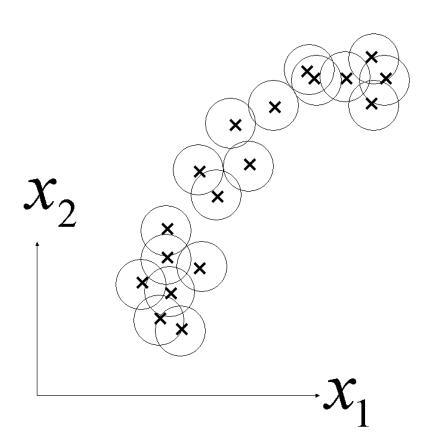
$$\hat{y}(\mathbf{x}) = \operatorname{sign}\left(\sum_{i=1}^{N} v_i k(\mathbf{x}_i, \mathbf{x})\right)$$

ullet The solution contains as many kernels as there are data points N (independent on the number of underlying basis functions M_ϕ)

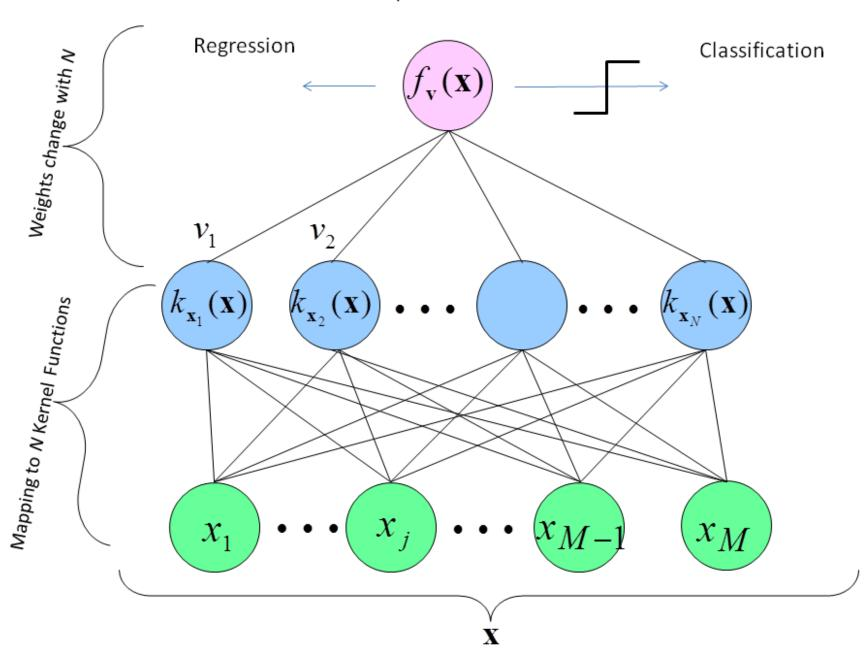
Kernels: Infinite Number of Basis Functions

- ullet Thus with $M_\phi o \infty$: I can work with a finite number N of kernels, instead of an infinite number of basis functions
- Thus no matter how many training data points: a perfect fit can be possible (with $\lambda/\sigma^2 \to 0$)
- So in neural networks, one makes a model of basis functions more flexible by introducing hidden parameters for tuning the basis functions, with kernels one makes the model more flexible by working with an infinite number of fixed basis functions

One Kernel for Each Data Point



Kernel System



Starting with the Cost Function

- We start with the penalized least squares cost function for models with basis functions
- Regularized cost function

$$cost^{pen}(\mathbf{w}) = \sum_{i=1}^{N} (y_i - \sum_{j=1}^{M_{\phi}} w_j \phi_j(x_i))^2 + \lambda \sum_{j=1}^{M_{\phi}} w_j^2$$

$$= (\mathbf{y} - \mathbf{\Phi}\mathbf{w})^T (\mathbf{y} - \mathbf{\Phi}\mathbf{w}) + \lambda \mathbf{w}^T \mathbf{w}$$

where Φ is the design matrix design with $(\Phi)_{i,j} = \phi_j(\mathbf{x}_i)$.

Implicit Solution

• We calculate the first derivatives and set them to zero,

$$\frac{\partial \mathsf{cost}^{pen}(\mathbf{w})}{\partial \mathbf{w}} = -2\mathbf{\Phi}^T(\mathbf{y} - \mathbf{\Phi}\mathbf{w}) + 2\lambda \mathbf{w} = 0$$

It follows that one can write,

$$\mathbf{w}_{pen} = \frac{1}{\lambda} \mathbf{\Phi}^T (\mathbf{y} - \mathbf{\Phi} \mathbf{w}_{pen})$$

Approach

• This is not an explicit solution (\mathbf{w}_{pen} appears on both sides of the equation). But we know now, that we can write the solution as a linear combination of the input vectors

$$\mathbf{w}_{pen} = \mathbf{\Phi}^T \mathbf{v} = \sum_{i=1}^N v_i \vec{\phi}(\mathbf{x}_i)$$

ullet Note that we have a sum over N data points (and not M_ϕ basis functions)

Kernel Model

• We immediately get,

$$\widehat{f}(\mathbf{x}) = \sum_{j=1}^{M_{\phi}} w_{j,pen} \phi_j(\mathbf{x}_i) = \vec{\phi}(\mathbf{x})^T \mathbf{w}_{pen}$$

$$= \vec{\phi}(\mathbf{x})^T \mathbf{\Phi}^T \mathbf{v} = \sum_{i=1}^N v_i k(\mathbf{x}_i, \mathbf{x})$$

with $\mathbf{v} = (v_1, \dots, v_N)^T$ and

$$k(\mathbf{x}_i, \mathbf{x}) = \vec{\phi}(\mathbf{x}_i)^T \vec{\phi}(\mathbf{x}) = \sum_{k=1}^{M_{\phi}} \phi_k(\mathbf{x}_i) \phi_k(\mathbf{x})$$

• But note that not all functions that can be represented by the basis functions can be written in this form, only the functions that minimize the cost function!

A New Form of the Cost Function

 We can substitute the constraints, and obtain as a cost function with kernel weights as free parameters

$$cost^{pen}(\mathbf{v}) = (\mathbf{y} - \mathbf{\Phi}\mathbf{\Phi}^T\mathbf{v})^T(\mathbf{y} - \mathbf{\Phi}\mathbf{\Phi}^T\mathbf{v}) + \lambda \mathbf{v}^T\mathbf{\Phi}\mathbf{\Phi}^T\mathbf{v}$$

$$= (\mathbf{y} - K\mathbf{v})^T(\mathbf{y} - K\mathbf{v}) + \lambda \mathbf{v}^T K\mathbf{v}$$

Explicitly

$$cost^{pen}(\mathbf{v}) = \sum_{i=1}^{N} \left(y_i - \sum_{j=1}^{N} v_j k(x_i, x_j) \right)^2 + \lambda \sum_{i=1}^{N} \sum_{j=1}^{N} v_i v_j k(x_i, x_j)$$

Here K is an $N \times N$ matrix with elements

$$k_{i,j} = \vec{\phi}(\mathbf{x}_i)^T \vec{\phi}(\mathbf{x}_j) = \sum_{k=1}^{M_{\phi}} \phi_k(\mathbf{x}_i) \phi_k(\mathbf{x}_j)$$

• An important result: We can write the cost function, such that only dot products of the basis functions appear (i.e., the kernels), but not the basis functions themselves!

Kernel Parameters

• Now we can take the derivative of the cost function with respect to ${\bf v}$ (note, that $K=K^T$)

$$\frac{\partial \text{cost}^{pen}(\mathbf{v})}{\partial \mathbf{v}} = 2K(\mathbf{y} - K\mathbf{v}) + 2\lambda K\mathbf{v}$$

such that

$$\mathbf{v}_{pen} = (K + \lambda I)^{-1} \mathbf{y}$$

Kernel Prediction

ullet A prediction can be written as (\mathbf{w}, \mathbf{v}) are the penalized least squares solutions)

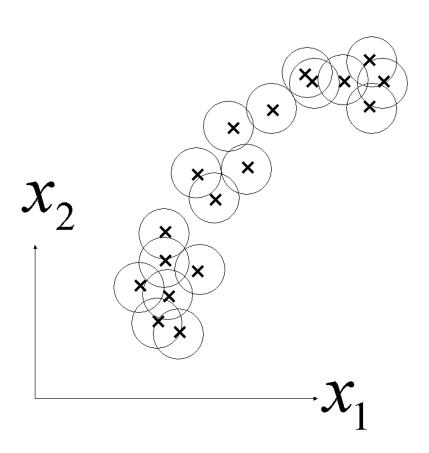
$$\hat{f}(\mathbf{x}) = \vec{\phi}(\mathbf{x})^T \mathbf{w} = \vec{\phi}(\mathbf{x})^T \Phi^T \mathbf{v} = \sum_{i=1}^N v_i k(\mathbf{x}_i, \mathbf{x})$$

with

$$k(\mathbf{x}_i, \mathbf{x}) = \vec{\phi}(\mathbf{x})_i^T \tilde{\phi}(\mathbf{x})$$

- Another important result: we can write the solution such that only dot products are used; the solution can be written as a weighted sum of N kernels.
- We want to point out again, that *not* each function that can be written as $\sum_j w_j \phi_j(\mathbf{x})$ can be expressed in this way, only a subset of the functions and in particular that one which minimizes the cost function based on the specific N training data points!

One Kernel for Each Data Point

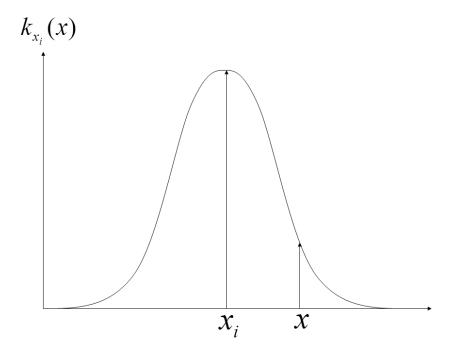


With only One Training Data Point

• With only one training data point we get

$$f(\mathbf{x}) = v_1 k(\mathbf{x}_1, \mathbf{x})$$

• As discussed previously:



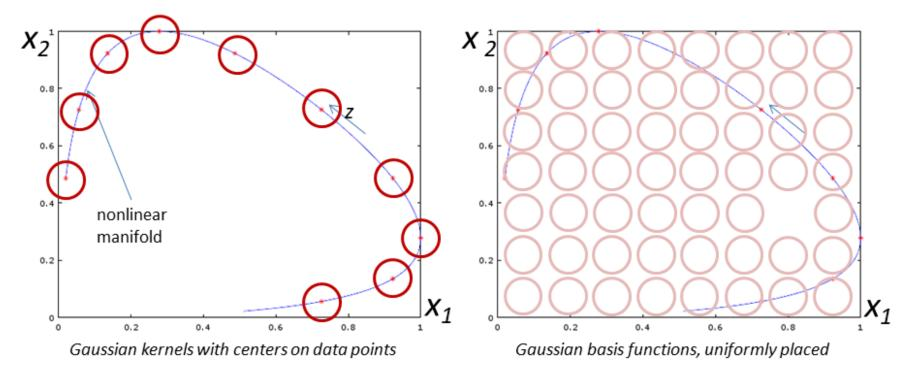
Manifold View

- CC: Computationally, kernel approaches can deal with functions in high dimensions and with a high bandwidth! Computation scales as N^3 , independent of M
- If data are on a low-dimensional manifold in high dimensions, Gaussian kernels would be placed on the manifold and the kernel width can be adapted to fit the complexity of the function on the manifold (Case Ib (manifold))
- ullet Thus ϵ_{EAE} can also be quite small for test data points on the manifold
- ullet Outside the manifold, $f(\mathbf{x}) \to 0$ and ϵ_{AAE} can be quite large; kernel solutions might not perform well when the test data is not on the same manifold

Case Ib

By design, Gaussian kernels are placed on the manifold.
They implicitly perform a dimensionality reduction (by placing themselves on the manifold), followed by a mapping into infinite basis function space (by the kernels).

Placing Gaussian basis functions on a grid, ignoring the manifold



One-class classification (OCC)

- Using the same argument, kernel systems might perform well in one-class classification (one only has data points for class 1 and not data points for class 0)
- The kernel prediction in regions of input space on or closer to the manifold will be larger that in regions of input space far away from the manifold
- Thus if the prediction of a test data point gives an output >> 0, the data point is "normal", if the output ≈ 0 , the data point might be an outlier (abnormal, novel)
- This can be employed in condition monitoring

Comments and Interpretation of a Kernel

- This is interesting, since there can be more basis functions than data points; in particular this result is valid, even if we work with an **infinite number of basis functions**!
- It is even possible to start with the kernels, without knowing exactly, what the underlying basis functions are

Input Space

• A dot product between to data points in input space is

$$\mathbf{x}_i^T \mathbf{x}_{i'} = \sum_{j=1}^M x_{i,j} x_{i',j}$$

which is the linear kernel

Basis Function Space

• A dot product between two data points in basis function space is

$$\vec{\phi}(\mathbf{x}_i)^T \vec{\phi}(\mathbf{x}_{i'}) = \sum_{j=1}^{M_{\phi}} \phi_j(\mathbf{x}_i) \phi_j(\mathbf{x}_{i'}) = k(\mathbf{x}_i, \mathbf{x}_{i'})$$

and this is exactly the kernel which belongs to this basis function space!

Gauss Process

 Assume that the prior distribution of of the basis function weights has a zero mean and a unit covariance

$$\mathbf{w} \sim \mathcal{N}(0, I)$$

• Then the functions have zero mean and a covariance of

$$\begin{aligned} \operatorname{cov}(f(\mathbf{x}_i), f(\mathbf{x}_j)) &= \operatorname{cov}(\vec{\phi}^T(\mathbf{x}_i) \mathbf{w}, \vec{\phi}^T(\mathbf{x}_j) \mathbf{w}) = \vec{\phi}^T(\mathbf{x}_i) \operatorname{cov}(\mathbf{w}) \vec{\phi}(\mathbf{x}_j) \\ &= k(\mathbf{x}_i, \mathbf{x}_j) \end{aligned}$$

• This interpretation is used in Gaussian processes: the kernel represents the covariance between the function values, evaluated at different inputs

Computational Complexity

• When $N >> M_{\phi}$ it is computationally more efficient to work with basis functions (requiring $M_{\phi}^3 + M_{\phi}^2 N$ operations). When $M_{\phi} >> N$, the kernel version is more efficient, requiring $N^3 + N^2 M_{\phi}$ operations. If the kernels are known a priori (i.e., if they do not need to be calculates via dot product), the kernel solution requires N^3 operations.

Mercer's Theorem

- Still, not all functions are valid kernel functions. Mercer's theorem addresses that issue
- (From Vapnik: The nature of statistical learning theory. Springer, 2000)
- Mercer's Theorem: To guarantee, that the symmetric functions $k(\mathbf{x}, \mathbf{z}) = k(\mathbf{z}, \mathbf{x})$ from L_2 permits an expansion as

$$k(\mathbf{z}, \mathbf{x}) = \sum_{h=1}^{\infty} \lambda_h \phi_h^T(\mathbf{z}) \phi_h(\mathbf{x})$$

with positive coefficients $\lambda_h>0$, it is necessary and sufficient, that

$$\int \int k(\mathbf{z}, \mathbf{x}) g(\mathbf{x}) g(\mathbf{z}) d\mathbf{x} d\mathbf{z} > 0$$

for all $g \neq 0$, for which

$$\int g^2(\mathbf{x})d\mathbf{x} < \infty$$

- The theorem says, that for so-called positive-definite kernels ("Mercer kernels"), a decomposition in basis functions is possible!
- Each kernel-matrix K is then also positive definite, $\mathbf{a}^T K \mathbf{a} > 0$, for all vectors $\mathbf{a} \neq 0$. A symmetric matrix is positive definite iff all its eigenvalues are positive
- The results also generalize to the non-negative (positive-semidefinite) case

Kernel Design

Linear Kernel

$$k(\mathbf{x}_i, \mathbf{x}) = \mathbf{x}_i^T \mathbf{x}$$

The kernel matrix is then $K = XX^T$. (Recall that the empirical correlation between the input dimensions is X^TX)

• Polynomial kernel (1)

$$k(\mathbf{x}_i, \mathbf{x}) = (\mathbf{x}_i^T \mathbf{x})^d$$

The basis functions are all ordered polynomials of order d

• Polynomial kernel (2)

$$k(\mathbf{x}_i, \mathbf{x}) = (\mathbf{x}_i^T \mathbf{x} + R)^d$$

The corresponding basis functions are all polynomials of order d or smaller. R is a tuning parameter

• Gauß-kernels (RBF-kernels)

$$k(\mathbf{x}_i, \mathbf{x}) = \exp\left(-\frac{1}{2s^2} ||\mathbf{x}_i - \mathbf{x}||^2\right)$$

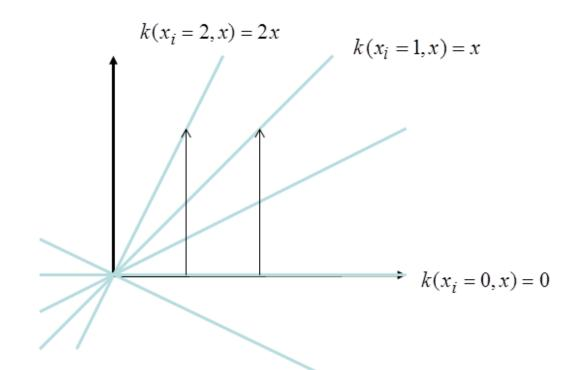
These kernels correspond to infinitely many Gaussian basis functions

• Sigmoid ("neural network") kernels

$$k(\mathbf{x}_i, \mathbf{x}) = \operatorname{sig}\left(\mathbf{x}_i^T \mathbf{x}\right)$$

Kernels do not need to look symmetrical: linear kernel in 1-D

$$k(x_i, x) = x_i x$$



Symmetry: k(1,2) = k(1,2) = 2

 $k(x_i = -0.5, x) = -0.5x$

Comment on Valid Kernels

- A necessary condition is that $k(\mathbf{x}_i, \mathbf{x}_j) = k(\mathbf{x}_j, \mathbf{x}_i)!$
- ullet So any function of $\|\mathbf{x}_i \mathbf{x}_j\|$ would be a good candidate. These kernels also appear symmetrical, like a Gaussian kernel
- But note that also any function of $\|\mathbf{x}_i^T\mathbf{x}_j\|$ would be a good candidate. They don't necessarily look symmetrical, like the linear kernel or the polynomial kernel
- Here is an example of a kernel that violates the necessary condition

$$k(\mathbf{x}_i, \mathbf{x}_j) = \mathbf{x}_i^T \mathbf{x}_j + \alpha ||\mathbf{x}_i||^2$$

- The kernels discussed here are called dot-product kernels, Mercer kernels, or kernels in a reproducing kernel Hilbert space
- Kernels are widely used in mathematics. The kernels used here should, for example, not to be confused with the kernels used in kernel smoothing!

Sometimes it is Easier to Define Sensible Kernels than it is to Define Sensible Basis Functions

- Example: Classification of chemical graphs
 - Molecules can be described as graphs (structural formula, chemical graph theories)
 - Task: I know from N molecules, if these have a particular medical effect (training data). Can I predict the medical effect of a new molecule?
 - Features which describe a chemical structure formula are difficult to describe; it is easier to define graph kernels
- Example: Classification of a person in a social network
 - Kernels reflect similarity with respect to a network topology. For example, one can define a kernel based on the number of overlapping substructures of two persons in their mutual neighborhoods

Representer Theorem

• Representer Theorem: Let Ω be a strictly monotonously increasing function and let IOSS() be an arbitrary loss function, then the minimizer of the loss function

$$\sum_{i=1}^{N} loss(y_i, f(\mathbf{x}_i)) + \Omega(\|\mathbf{f}\|_{\phi})$$

can be represented as

$$f(\mathbf{x}) = \sum_{i=1}^{N} v_i k(\mathbf{x}_i, \mathbf{x})$$

- $\|\mathbf{f}\|_{\phi} = \sqrt{\langle \mathbf{f}, \mathbf{f} \rangle_{\phi}}$ is a norm in a reproducing kernel Hilbert space (RKHS) and includes $\|\mathbf{f}\|_{\phi} = \sqrt{\mathbf{w}^T \mathbf{w}}$
- So kernel solutions are possible for all cost functions we are considering!